

Secondary Geography Syllabus Adjustment for 2021



RETURN TO SCHOOL INFORMATION

Policy for syllabus adjustment in Primary and Secondary Schools in 2021 to take account of Covid school closures in 2020.

Background

- Learners have missed much of the 2020 school year because of Covid closures. It is therefore necessary to adjust the syllabuses for 2021 to allow learners to 'catch up with' parts of the syllabus they missed, and to move quickly through the 2021 syllabus.
- For learners moving into Primary 1, they
 must follow the P1 textbooks which
 are aligned to the new curriculum. For
 Learners in P3, P5, P7 and S3, they must
 begin with textbook Chapter 1 from the
 previous year. (P2,4,6, and S2.) Further
 guidance for adjusting the syllabus in P3,
 P5, P7 and S3 will come to schools in June.
- Those learners moving into Primary 2, 4 and 6 started the new curriculum and textbooks in 2020. For these learners there will be a syllabus adjustment which will take the form of completing some of the units from the textbook that was appropriate to them in 2020, and some units from the textbook appropriate for 2021. The total number of units to be covered is similar to that expected in a year
- 3a. Learners in P8 will continue with the old syllabus working towards theiri exams as they missed so much of the new curriuclum in P7.

- 4. The basis for the selection is set out below. It is important for teachers to understand the reasons for the units selected to ensure the correct focus on learning.
- 5. The Primary 8 Examinations will be based on the old syllabus.
- The units to be followed by learners entering P2,4,6 and Secondary 2 are set out below for each subject.

Other considerations

- 7. Missing so much schooling will cause problems in:
- Social and emotional there will need to be a period of social and emotional re-adjustment for young people who have spent so long away from school
- Learning some young people will inevitably have forgotten some things that they previously knew and will also take a while to re-adjust to learning in a school environment
- There will therefore need to be a period of re-adjustment on return to school and schools will need to be understanding of learners' needs at this time.

Syllabus adjustment

- The process of syllabus adjustment means selecting elements from the year that was missed along with elements from the syllabus that should be followed in 2021.
 The criteria for the selection are based on:
 - Development of key concepts within the subject
 - Development of key subject skills
 - The need for things to be learned in the right order
- The selection has been made with reference to the Expected Learning Outcomes of the South Sudan Subjects Overviews for the relevant year.
- 11. The selection also takes account of the requirements for each subject of the South Sudan Examination Specifications and Blueprints. These only apply directly to Primary 8 and Secondary 4, but, of course, have implications for all other years.
- 12. There are detailed documents for each subject for Primary and Secondary schools. These set out clearly the textbook units, or parts of units, that need to be followed. They also give the reasons for the selections. It will be helpful for teachers to understand these reasons in order to plan learning effectively.

Sharing textbooks

- 13. This approach means that learners entering P2,4 & 6and S2 in 2021 will need to use, at the beginning of the year, the textbooks for the previous year. Of course, these same textbooks will also need to be used by learners now entering P1,3,5&7 and S1&3. How can two yeargroups use the same books at the same time? The answer is that, because of specialist subject teaching, it is unlikely that two adjacent year-groups will be studying the same subject in the same period – because the same teacher will be teaching both year-groups. If there is a clash, then the school will need to adjust its timetable.
- 14. It will be necessary for the textbooks to be collected in and transferred from class to class at the end of each period. In the second part of the year, this problem will disappear because learners will be studying from the textbook appropriate to their year group.

More information

More information is available in the County Education Centres, the Ministry of general Education and Instruction and can also be obtained by visiting the website:

Education and learning materials | CGA Technologies







PRIORITIES FOR SCHOOL REOPENING

Priorities to consider when preparing to reopen schools.

Engage the whole school community, including children and young people, in back-to-school planning and campaigns using a variety of methods including making phone calls, sending messages and by generally speaking to members of the school community. Use appropriate communication formats to reach girls, women and other vulnerable groups who often have less access to information channels.

Clean and disinfect school facilities with emphasis on surfaces that are touched by many people. Engage the whole school community in cleaning and maintenance for school reopening. Ensure that cleaning and disinfection measures are effective and regular.

Take action to ensure all children and young people return to school, prioritizing the most vulnerable. Monitor absences and implement measures to manage or prevent health risks.

Plan to prioritize psychosocial support and socio-emotional learning activities in the reopening period.

Contact all teachers to determine whether they can return to teaching in the school. Organize meetings with all teachers, school management and other school staff to train on reopening protocols.

EVERY CHILD, EVERY RIGHT



UN Rights of the Child

The Convention applies to every child without discrimination, whatever their ethnicity, gender, religion, language, abilities or any other status, whatever they think or say, whatever their family background (Article 2).

Image: hreusa.org

Priorities for classroom practice when schools reopen.

- 1-2-3 Establish Routines Routines are series of actions that the teacher asks students to follow. These create safe, efficient and productive learning environments.
- Set Expectations Give clear directions for work and set clear expectations for student behaviour both with regards to how learners treat each other and how they respond to the work they are given.
- Reinforce Routines and Expectations
 Consistency is crucial in helping
 learners to feel safe and in helping
 them to develop 'healthy habits' for
 learning and behaviour.
- ? Check for Understanding Pause to ask basic questions to see whether learners understand the lesson so far.
- Give Feedback As soon as you can, explain to the learner what they are doing well and help them to fix mistakes.
- Adjust Instruction Change you teaching according to how students are performing in the lesson.

- Challenge stereotypes and Biases –
 Be active in your work against the
 stereotypes that might exist in your
 community. Create opportunities for
 ALL students to learn.
- Build Relationships Get to know learners better so that understand them as individuals.

Demonstrate and Practice – Show learners how to perform a new task and then ask learners to practice the

same task.

- Promote Deeper Thinking Ask learners challenging questions that have more than one correct answer.

 Ask learners to explain their thinking.
 - Capture Interest Use a story, object, fact or question to introduce a lesson and get learners excited about it.

SECONDARY GEOGRAPHY

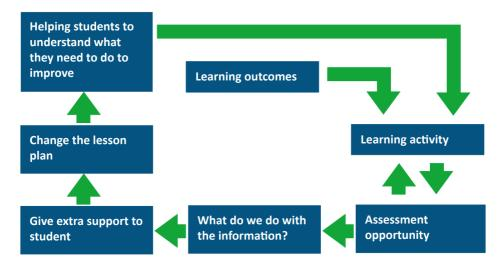
SYLLABUS ADJUSTMENT FOR 2021

The process of syllabus adjustment

Learners have missed much of the 2020 school year because of Covid closures. It is therefore necessary to adjust the syllabus for 2021 to allow learners to 'catch up with' parts of the syllabus they missed and to move quickly through the 2021 syllabus.

The total number of units to be covered is similar to that expected in a year. For learners in S4, they will continue with the old syllabus, upon which the exam will be based because they have covered so little of the new curriculum.

The basis for the selection of units is set out in the following pages. It is important for teachers to understand the reasons for the units selected to ensure the correct focus on learning.



The cycle of formative assessment should help teachers to identify what learners need to do to improve and when it is time to move on to the next unit.

Values and Principles

The adjusted syllabus will continue to promote the Values and Principles as set out in the Curriculum Framework.

In order to build a modern society where young people can prosper and achieve their aspirations, the curriculum needs to be built on a clear set of values that will permeate learning and become embedded in young people's approach to life. Young people need to be clear about their South Sudanese identity. Justice, democracy, tolerance and respect need to be more than words; they need to become an essential part of the

curriculum and young people's lives. Human rights and gender equity must become the norm.

Young people's understanding of, and commitment to, these values is essential to the country's future, and must therefore permeate the curriculum. To achieve this, the curriculum must be based on firm and shared values, and adhere to a set of clear principles.

Values

Education in South Sudan will be based on a shared commitment to:

- Human rights and gender equity
- · Respect and integrity
- Peace and tolerance
- · Compassion and social justice
- Democracy and national pride

Principles

The South Sudan Curriculum should provide:

- A culture of excellence that supports innovation, creativity, continuous improvement and effectiveness
- An environment of empowerment that promotes independence, individual learning, critical thinking, problem-solving and emotional intelligence
- A context of South Sudanese heritage and culture that builds national pride and identity within an understanding of global citizenship
- A spirit of hope, respect, peace, reconciliation, unity and national pride, democracy and global understanding

The values and principles will guide the construction of the curriculum and also guide the way it is taught. They will underpin and guide the subject syllabuses, and the way schools are run and how teachers are trained.

KEY FEATURES OF SECONDARY GEOGRAPHY SYLLABUSES AND STRUCTURE OF TEXTBOOKS

Key features of Geography syllabus

There are three strands to Geography:

Physical	Learners explore the physical world around them and recognize the impact this has on the way we live.
Human, economic and environmental	Learners find out about different ways in which communities organise themselves economically and are linked together and depend on each other. Learners recognise the possible impact of climate change and appreciate the need for sustainability.
Map skills	They use, make and interpret maps at different scales

There are three key aspects to learning in each of these strands:

Understanding concepts	Leaners develop an understanding the key ideas associated with each of the three strands.
Geographical enquiry	They carry out geographical enquiry through first-hand field-work or second-hand through the analysis of documentary evidence, photographs or maps, and analyse evidence and draw conclusions.
Communicating conclusions	They use a range of methods, including maps and diagrams to present and justify their conclusions

In selecting from the units, it is therefore important to ensure that the conceptual base of the three strands is covered and that sufficient opportunities are provided for learners to develop the necessary skills.

Structure of textbook units

The textbooks follow the structure of the syllabuses with one textbook unit for each syllabus unit.

S4 Final Examinations

The specifications for the S4 examination in 2021 are set out below. Although these specifications do not apply directly to years other than S4, they show clearly the direction that development must take in earlier years in order to achieve these expectations.

The table below sets out the:

- category of questions that will appear on the examination paper
- the elements of the curriculum that this entails
- the level that is expected

Category	Expectations	Curriculum Element	
Understanding concepts. Students understand key concepts in physical, economic and human geography and understand the inter-relatedness of processes and factors.	 a. Understand key concepts in physical, economic and human geography b. Understand the inter-relatedness of geographical processes and factors 	Physical, economic and human geography: Climate and climate change Geology and geomorphology Inter-relatedness of physical and economic geography	
Geographical enquiry. Students are able to select and use appropriate methods to collect information and evaluate different sources. Analyse information, recognize patterns and form conclusions through geographical inquiry.	a. Select appropriate methods for collecting geographic information b. Evaluate geographical sources c. Analyse information to draw conclusions	economic geography Factors in population growth and distribution Factors in economic growth and development Development of transport and trade Regional comparisons Minerals and energy Sustainable development	
Communicating conclusions. Apply disciplinary knowledge and concepts to develop coherent explanations of phenomena, patterns or relationships that establish the links between various factors, and support these with evidence.	a. Develop coherent explanations from information b. Establish the links between various factors c. Support claims with evidence		

KEY FEATURES OF SECONDARY GEOGRAPHY SYLLABUSES AND STRUCTURE OF TEXTBOOKS

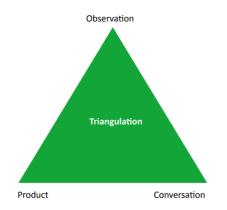
School-based formative assessment

Ongoing classroom-based assessment is even more important in 2021 as we try to ensure that all learning is matched to the needs of learners who are likely to have had a range of experiences whilst schools have been closed. It is important to look for opportunities to find out how well learning is going through the use the 'triangulation' approach set out in the 'South Sudan Assessment Guidance':

- conversation with learners
- observations of what they do
- analysis of the work that they produce

The expectations for each unit are set out clearly in the syllabuses and Teacher Guides.

Assesment Triangle



Triangulation of assessment opportunities

Sharing Textbooks

It is recognised that if books from an earlier year are being used, then the same books will also be needed by learners in that year. However, it is unlikely that two year-groups will be doing the same subject in the same period, and so it will be possible to share use of the textbooks. This will mean that the teacher will need to collect in the textbooks at the end of a lesson and take them to another class. However, this will only happen at the beginning of the year, because by the end of the year all classes will be on the appropriate book for them.

Units to be covered in S2

The following pages set out the units to be used in S2. In each case, teachers should start with the units from the earlier book.

SECONDARY GEOGRAPHY

SYLLABUS ADJUSTMENT FOR 2021

Secondary 2 Geography

Key Feature of Secondary 1&2

In S1&2, the focus of learning is not just on simple comprehension and accuracy, but on the range of language, the variety of it use and on the learner's ability to analyse and evaluate literary and informational texts.

Key Learning Outcomes

By the end of Secondary 2, learners are expected to understand:

- Understand the physical geography of South Sudan and explain the influence of physical processes on these.
- Understand the distribution and characteristics of large scale natural global ecosystems (such as tundra, rainforest and temperate forest) drawing out the interdependence of climate, soil, water, plants, animals and humans and the issues related to sustainable use and management.
- Compare the economic and human geography of South Sudan to a contrasting area and identify the factors to sustain the economy
- Be aware of some key lessons learned from the industrialised regions of the world that would help some African countries
- Understand the causes and implications of climate change both locally and beyond.
- Construct and use a range of maps atlases, satellite imagery and where possible other digital material to
 illustrate the relationships between aspects of physical and human geography and trends and developments
 over time.

Textbook Units

There are 8 units in the each of the S1 and S2 textbooks. Nine units have been selected in order to provide the knowledge base and provide opportunities to develop the necessary geographical skills, but some of these, such as S1 Unit 5, are short and so they should all be able to be completed in the time available.

The units to be followed are therefore:

Secondary 1 Textbook

Unit 1: Landforms in Africa

Unit 3: Physical features of South Sudan

Unit 4: Population and settlement

Unit 5: Natural resources of South Sudan

Secondary 2 Textbook

Unit 2: Natural ecosystems

Unit 3: The economy of South Sudan

Unit 5: Industrialisation
Unit 6: Climate Change

Unit 7: Reading and interpreting maps

Space to write notes

Space to write notes

The New National Curriculum for South Sudan

In setting out this curriculum, we set out our ambitions for the nation: for peace and prosperity, for growth and development, for harmony and for justice.

To achieve the ambitions of the nation, we need:

- A vibrant and dynamic curriculum
- A curriculum that will provide challenge to all learners
- A curriculum that can stimulate and inspire
- An inclusive curriculum that provides for all learners
- A curriculum that raises aspirations and broadens horizons.



Old Curriculum	New Curriculum
Teacher-Centred	Learner-Centred
Knowledge based	Competency-based
Passive learning	Active learning
Dependent	Independent thought
Learning for exams	Learning for life
Memorization	Understanding
Shallow learning	Deeper learning
'Alien' knowledge	Relevant knowledge

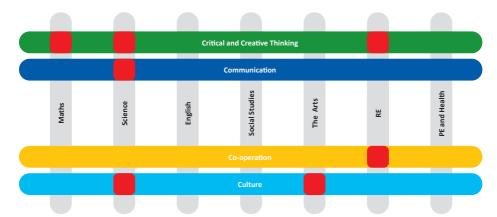
Time allocation for the subjects

The number or periods to be allocated to each subject per week is set out in the tables below. Schools are able to arrange and adapt these periods over the week to fit local circumstances and needs. Periods can be put together into doubles or triples to make longer times for practical activities or longer periods of study where appropriate.

Primary School Number of periods each week					
	P1-3	P4	P5-8		
National language	5	5	3		
English	7	7	5		
Maths	6	6	5		
Science	4	5	5		
Social Studies	4	5	5		
The Arts	3	4	4		
RE	3	4	3		
PE	3	4	3		
Arabic	5				
School programmes			2		
Total	35	40	40		
Time per lesson	35	40	40		

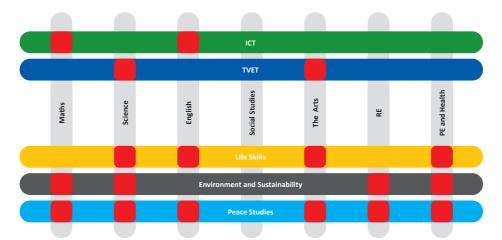
Secondary School Number of periods each week				
	S1-2	S3-4		
English	5	6		
Maths	5	6		
Physics	3			
Chemistry	3			
Biology	3			
History	3			
Geography	3			
RE	2	2		
Citizenship	2	2		
School programmes	3	3		
2 x electives (4 lessons each)	8			
3 x electives (7 lessons each)		21		
Total	40	40		
Time per lesson	45	45		





Traditional Subjects are important but young people need to develop a set of competencies that they can apply in all subjects and throughout life. These competencies lie at the heart of every subject and enhance learners' understanding of those subjects. Competencies are needed for young people to continue to learn, to adapt to chance and to thrive within the challenges of life in the 21st Century.

Competencies are made up of skills and attitudes in a particular knowledge context.



Cross-cutting Issues and Integrated Subjects. These span the whole curriculum in order for the associated knowledge, understanding, skills and attitudes to be developed in rich and relevant contexts.

South Sudanese culture and herigate

Values and Principles

Human rights, Gender equality, Respect, Tolerance, Compassion, Social justice, democracy and National pride.

Context of South Sudan heritage & culture Spirit of hope, peace reconciliation **Environment of empowerment** Culture of Excellence

The South Sudan Curriculum

developing:

Creative and productive individuals

Successful life

long learners

of South Sudan Good citizens

members of society

Environmentally

responsible

Culture and identity

Co-operation

Communication

creative thinking Critical and

Student Competencies

Subjects